Deloitte.

The Power of Open Data Visualization

Monica Ioannidou Polemitis Open Data Tech4All Workshop, September 10th 2016




HAVE YOU EVER THOUGHT OF BECOMING A BLONDE?




BLONDES BETTER

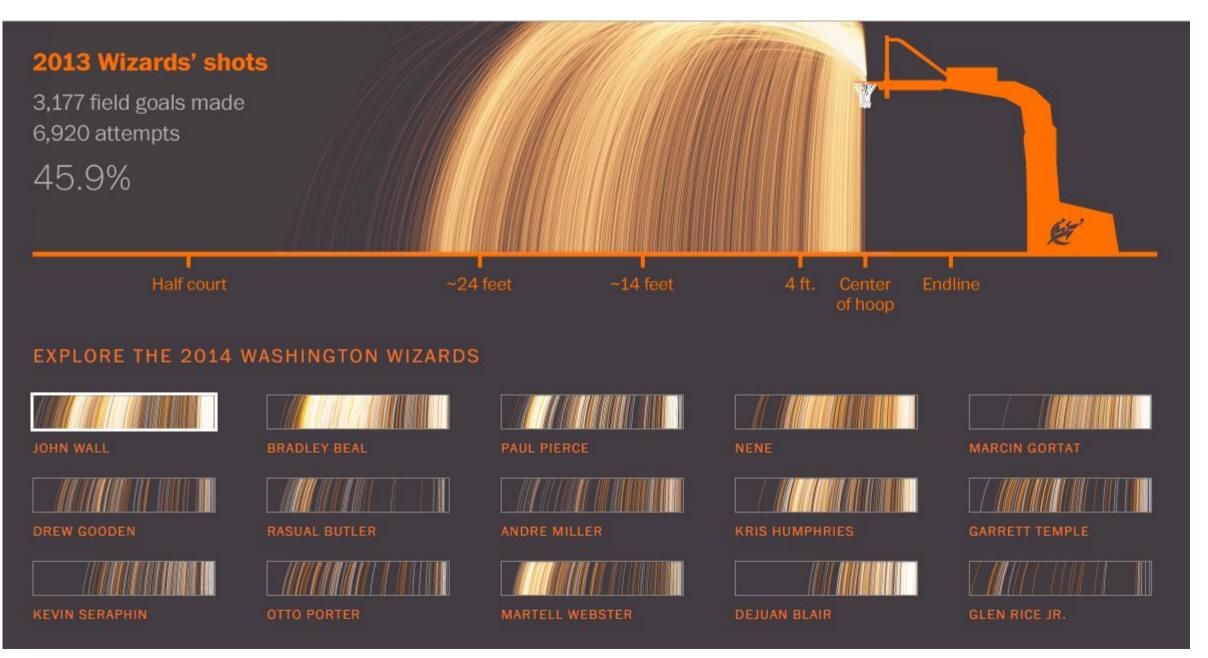
it's better to be blonde JZ

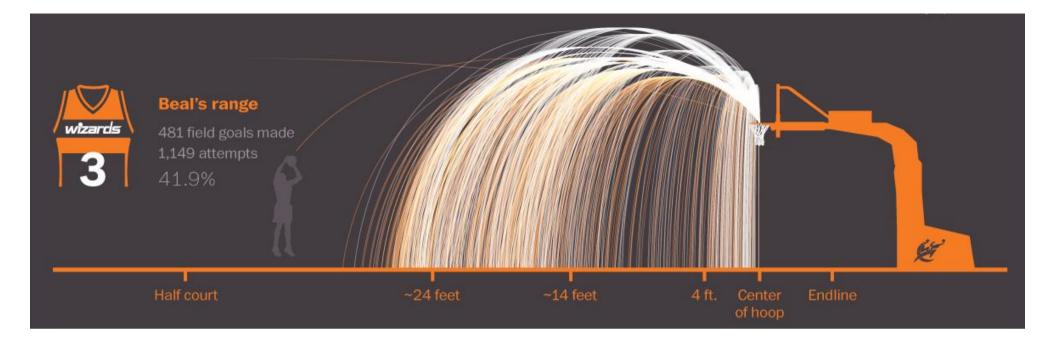


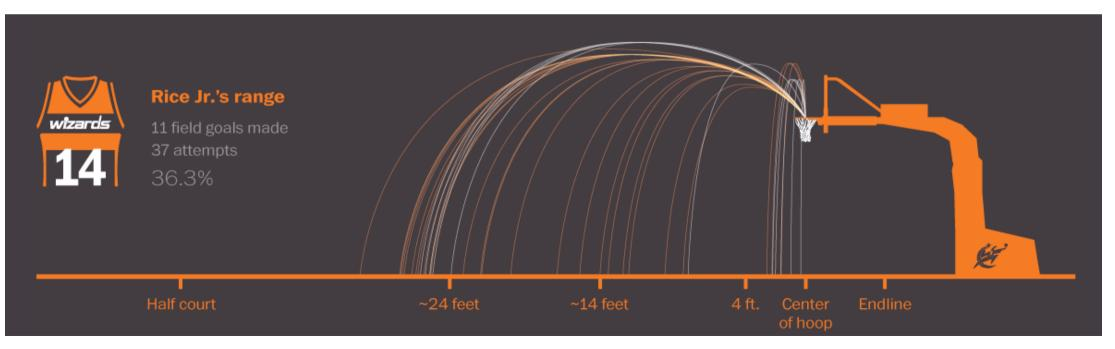


There is a shade of blonde for everyone!









Why open data?

- It is the new raw material of the 21st century
- Transparency and accountability
- Wealth of information held by the public sector
- Data is beautiful

BUT

The global annual rate of data production is expected to reach 5.6 zettabytes, double the rate of growth in 2012 → Titanic amount of data

So it's important to visualize data

Absorb information in new and more

constructive ways. the human retina can transmit data at roughly 10 million bits per second – about the same rate as an Ethernet connection! But most business intelligence reports that are compiled for senior management are typically populated with static tables and charts that fail to make information vi

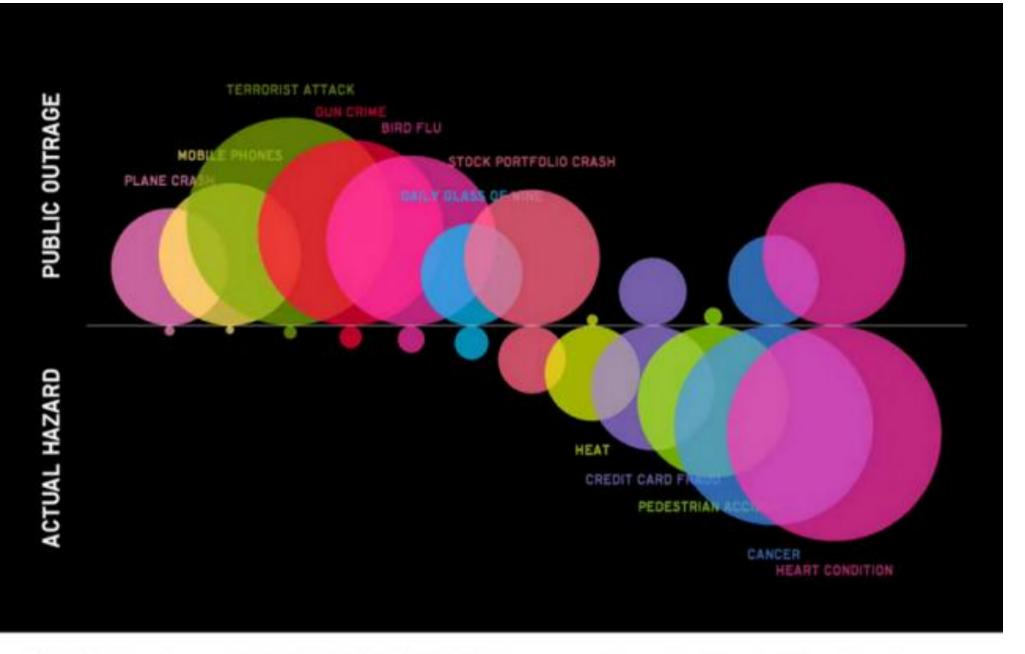
Foster a new business language. Tell a story through data → data journalism

Data can be very powerful. If you can actually understand what it's telling you.

Identify and act on emerging trends faster. Using data visualization, decision makers are able to grasp shifts in customer behaviors and market conditions across multiple data sets much more quickly. Manipulate and interact directly with data. brings actionable insights to the surface. Unlike one-dimensional tables and charts that can only be viewed, data visualization tools enable users to interact with data.

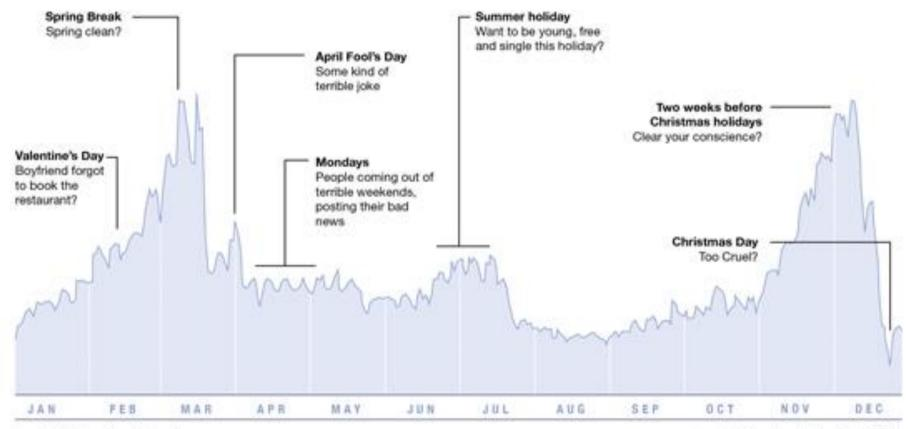
Who is NOT confused about Syria?

	Syrian Government	Syrian Rebels	ISIS	Jabhat al- Nusra	Kurds	U.S. and Allies	Iraq	Iran and Hezbollah	Russia	Saudi Arabia, Gulf States	Turkey
Syrian Government		-	-	-	•;•	-	V	U	C	-	-
Syrian Rebels				••	•••	C	-			C	V
ISIS	-										
Jabhat al- Nusra	-	?	-		-	-	-	-		?	••
Kurds	•••	?		•		C	-	C	V	?	
U.S. and Allies	-	C			C		V	?	•••	C	V
Iraq	C	-	-	-	-	V		V	\bigcirc	·;•	•;•
Iran and Hezbollah	C	-	•	-	C	?	V		\bigcirc	-	••
Russia	C	-	•		C	?	V	V		•	
Saudi Arabia, Gulf States	-	C	•	;	•;•	C	•;•	-	-		V
Turkey	-	C	•	••	-	C	•••	?		C	



Peak Break-up Times According to Facebook status updates

InformationIsBeautiful.net




David McCandless & Lee Byron InformationIsBeautiful.net / LeeByron.com source: Facebook Lexicon 2008

So... endless possibilities! And a wise investment...

Data is important.

But it's data visualization that allows data to unleash its true impact.



DO BLONDES REALLY DO HAVE MORE FUN?



Source: CouponCabin.com



THANKS!